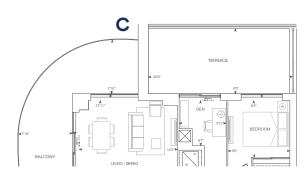
D880 2 BEDROOM + DEN

Exterior A 248 sq.ft. Interior 880 sq.ft. Total 1,128 sq.ft. Exterior B 450 sq.ft. Interior 880 sq.ft. Total 1,330 sq.ft. Exterior C 489 sq.ft. Interior 880 sq.ft. Total 1,369 sq.ft.




FLOOR 5 Ext. C

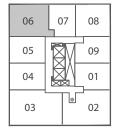
B EXTENT OF BALCONY VARIES PER FLOOR **Ext. B Floors: Ext. A Floors:** 6-9, 15-18, 10-12, 14, 19-22, 23-25, 29, 30 BALCONY 26-28 (0) DEN BEDROOM LIVING / DINING BALCONY PRIMARY BEDROOM **≺**11'2" FOYER (0)

9' CEILINGS FLOORS 5 - 10, 12, 14 - 21, 23 - 29

THOMPSON SERIES 10' CEILINGS FLOORS 11, 22, 30







FLOOR 30

Dimensions, specifications, layouts, location of materials and fixtures, tile floor patterns and architectural detailing (including window size and location and door size, location and swing) are approximate only and are subject to change or modifications, without notice. Actual usable floor space varies from stated floor area. Orientation of suite may be reverse and Purchaser agrees to accept same. Balconies, terraces and patios are exclusive use common elements shown for display purposes only and location and size are subject to change without notice. All illustrations are artist concept only. The provisions of Schedule "X" of this Agreement, including Section 6 and 38 apply to this Schedule. E. & O.E. May 2023